PT460E Series Pressure Sensors

SIMPLE INSTALLATION,
REPEATABILITY AND RELIABILITY



Description

The Dynisco PT460E Series transducer is a $\pm 0.5\%$ sensor ideal for melt pressure applications requiring simple installation, repeatability and reliability. The PT460E transducers provide the industry standard 3.33 mV/V signal designed to work with most pressure indicators. The PT460E comes equipped with a six pin bendix connector. Optional thermocouple or RTD configurations are available to provide melt temperature. The PT460E features a 1/2-20 UNF thread for installation in standard transducer mounting holes and can be supplied with a variety of other electrical connections if desired.

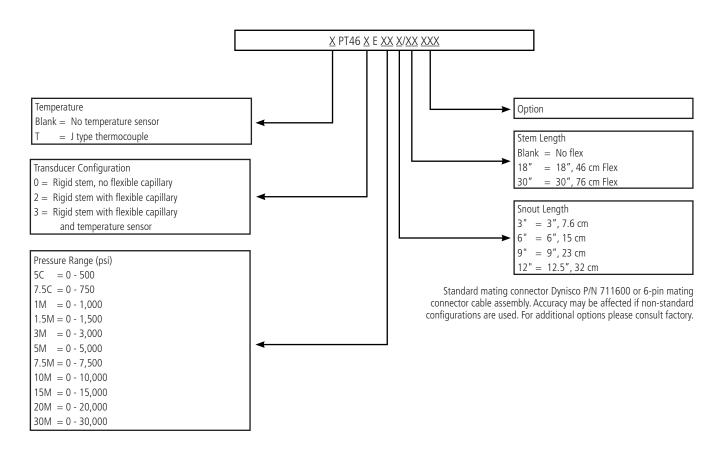
Features

- Accuracy better than ±0.5%
- DyMax® coated stainless steel wetted parts
- Proven sensor design
- 0 500 to 0 -30,000 psi
- Internal 80% shunt calibration


Performance Characteristics	
Combined Error:	±0.5% FSO, (Including Linearity, Repeatability & Hysteresis)
Repeatability:	±0.2% FS0
Over Pressure:	2 x FSO or 35,000 psi (whichever is less)
Configuration:	Four active arm bonded Wheatstone bridge strain gage
Bridge Resistance:	Input: 345 Ohms minimum; Output: 350 Ohms ±10%
Output:	3.33 mV/V ±2.0%
Zero Balance:	±10% full scale
Input Voltage:	10 Vdc recommended, 12 Vdc maximum
Internal Shunt Calibration (R-Cal):	80% FSO ±1.0%
Insulation Resistance:	1,000 megohms at 50 Vdc

Temperature & Mechanical Characteristics	
Transducer Diaphragm:	
Maximum Diaphragm Temperature:	750°F (400°C)
Zero Shift (due to	25 psi/100°F maximum
temperature change):	(45 psi/100°C)
Electronics Housing:	
Maximum Temperature:	250°F (121°C)
Zero Shift (due to	±0.05% full scale/°F maximum
temperature change):	(±0.10% full scale/°C)
Sensitivity Shift (due to temperature change):	$\pm 0.02\%$ full scale/°F maximum ($\pm 0.04\%$ full scale/°C)
Mounting Torque:	500 inch/lbs. maximum
Standard Wetted Parts:	Dymax® coated 15-5 PH SST

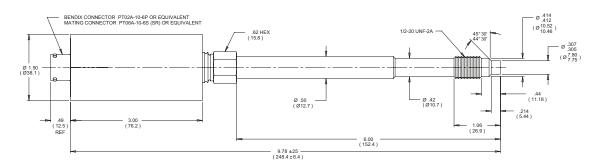
Ordering Guide for PT460E Series

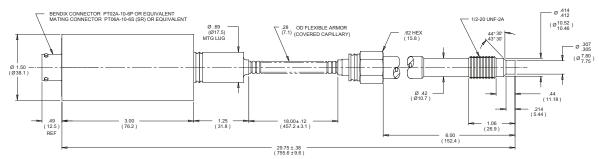


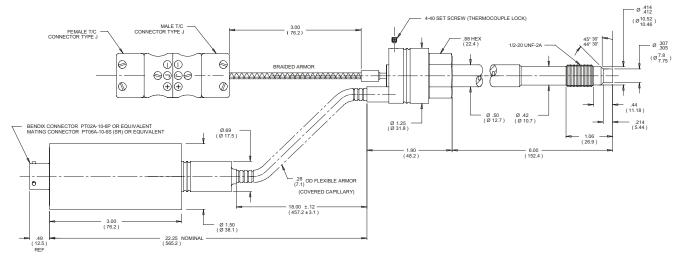
Dimensions



NOTES 1. DIMENSIONS ARE IN (MILLIMETERS)









All dimensions are inches (mm) unless otherwise specified. ©2016. Dynisco reserves the right to make changes without notice. Refer to www.dynisco.com for access to Operator Manual and other support documentation. DSPT460E Rev: 0717

www.dynisco.com

Dynisco

38 Forge Parkway Franklin, MA 02038 USA

Hotline 1-800-Dynisco www.dynisco.com +1 508 541 9400 Phone Fax +1 508 541 6206

infoinst@dynisco.com

Email

Dynisco Europe, GmbH

Pfaffemstr. 21 Phone +49 7131 297 0 74078 Hellbronn +49 7131 297 166 Fax Germany Email dyniscoeurope@dynisco.com **Dynisco Shanghai**

Building 7A, No. 568 Longpan Rd Malu Jiading, 201801 China

+86 21 34074072-819 Phone +86 400 728 9117 Toll Free +86 21 34074025